


Smay Lane just passed vineyard entry going up to High Lane



Junction of Smay Lane and High Lane



Smay Lane going down to Bay. Vineyard entry on left, private lane entry on right




Entry to Greenhill from Smay Lane



Entry "private " track opposite entry to Greehills



Two tracks opposite each other Smay Lane in the middle GreenHills to the left



Smay Lane going up from Bay. entry to Copsella Farm on the right wood handrail marks the steps up to Barrie Barn. House is about 50 meters from top of the steps



Start of Smay Lane taken from Whitby to Bay road



Smay Lane looking up to Elm Grove junction taken from same place on Whitby Bay road



High lane looking east towards Smay Lane



High Lane looking east




Smay Lane looking up from Bay




High Lane looking west



Start of Smay Lane looking towards Bay



Smailes Moor House looking down towards Bay



Smay Lane looking up after entrance to Copsella



High Lane mid way going towards RHB/Whitby road